Detecting and treating anxiety disorders in the elderly: clinical applications of new research findings

Eric Lenze, M.D. Associate Professor of Psychiatry Washington University School of Medicine

October 2007

Goals of this lecture

 Describe research in pharmacologic and psychotherapeutic treatment of late-life anxiety disorders and anxious depression.
 Describe detection and management strategies for these disorders. Self-Assessment Question 1 Which of the following should be considered in the differential diagnosis of anxiety symptoms in elderly patients?

- A. Cardiopulmonary and other medical conditions
- B. Medication side effects
- C. Sedative hypnotic withdrawal
- D. All of the above
- E. None of the above

Self-Assessment Question 2 What risks are associated with chronic benzodiazepine use in elderly?

A. Delirium
B. Cognitive impairment
C. Falls
D. Fractures
E. All of the above

Self-Assessment Question 3 Which of the following may contribute to the low estimate of prevalence of anxiety disorders in the elderly?

A. Age-related brain changes

- B. Selective increase in mortality among anxiety disorder patients
- C. Epidemiologic studies do not necessarily capture anxiety as it presents in older adults
- D. All of the above
- E. None of the above

Self-Assessment Question 4 Which of the following contribute to the importance of identifying and treating Generalized Anxiety Disorder in the elderly?

A. Its prevalence may be as high as 7%
B. It is unlikely to remit without treatment
C. Effective pharmacotherapeutic treatment has been demonstrated.
D. All of the above

E. None of the above

Self-Assessment Question 5 Which of the following is true of late-life depression with comorbid anxiety as compared to "pure" depression?

- A. Severity of the illness is no different.
- B. Antidepressant treatment response is better when comorbid anxiety is present.
- C. Comorbid anxiety is associated with greater longterm cognitive decline.
- D. All of the above
- E. None of the above

How fear works

Arousal Acute anxiety Panic attack

Amygdala

Larson et al, 2006

How fear works

Arousal Acute anxiety Panic attack

Amygdala

Frontal cortex

Worry Escape Avoidance

Larson et al, 2006

How fear works

Arousal Acute anxiety Panic attack

Amygdala

Frontal cortex

Worry Escape Avoidance

Control

Larson et al, 2006





"What if...?"

Hoehn-Saric et al, 2004





Frontal cortex

Worry +/- Avoidance Control

Hoehn-Saric et al, 2004

Anxiety disorders have distinct clinical features

	Fear	Avoidance	Autonomic Arousal	Anticipatory worry	Panic attacks
Panic disorder	X	X	X	X	×
Social , specifc phobia	×	×	X	X	×
OCD	X	+/-	<u>d</u>		
GAD		+/-		X	
PTSD	X	X	X		

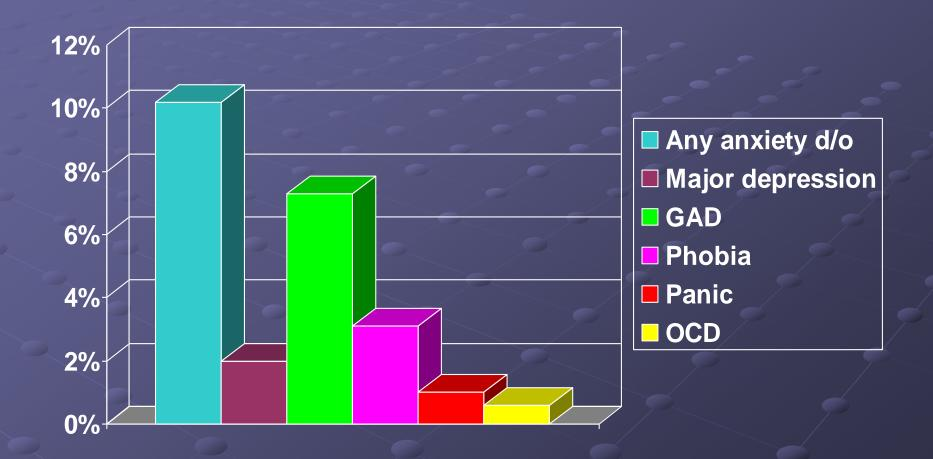
Anxiety disorders have distinct clinical features

	Fear	Avoidance	Autonomic Arousal	Anticipatory worry	Panic attacks
Panic disorder	X	X	X	X	X
Social , specifc phobia	X	X	X	X	X
OCD	X	+/-			
GAD		+/-		X	
PTSD	X	X	X		

What do psychiatrists ask about late-life anxiety?

How important is it?
Who sees these cases?
Is there something unique about treating this?

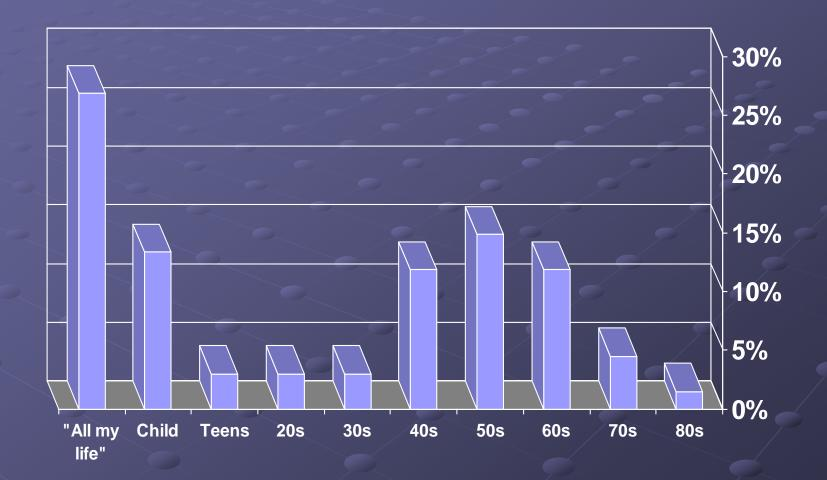
Prevalence of anxiety disorders in older adults



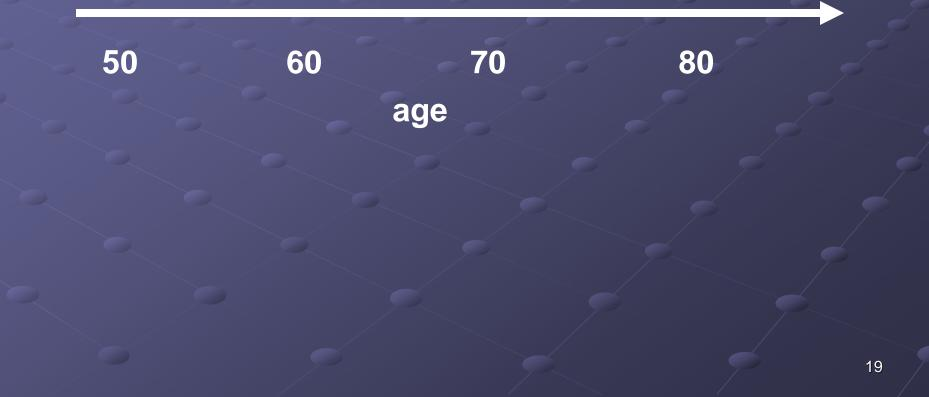
Beekman et al., 1995, 1998

GAD: chronic, difficult-to-control worry "I can't turn my mind off" "I'm a worrier" Associated symptoms of GAD Sleep disturbance Fatigue Irritability Keyed up/on edge Muscle tension Difficulty concentrating (elderly may describe) as memory)

Early vs. late-onset GAD



Le Roux, Gatz, & Wetherell, 2005



Declining homeostasis/reserve



Declining homeostasis/reserve

childhood

adulthood

late life

very-late life

1. HPA axis functioning

Declining homeostasis/reserve

childhood

adulthood

late life

very-late life

HPA axis functioning
 Cognitive reserve, brain volumes

Declining homeostasis/reserve

childhood

adulthood

late life

very-late life

1. HPA axis functioning

2. Cognitive reserve, brain volumes

3. Functional ability, physical performance

Declining homeostasis/reserve

childhood

adulthood

late life

very-late life

- **1. HPA axis functioning**
- 2. Cognitive reserve, brain volumes
- 3. Functional ability, physical performance
- 4. Systemic functions (cardiac, renal, etc)